

# pure experience

Bringing together 40 years of British design and engineering, the Onyx Avanti delivers the new ultimate in electric fire innovation. Crisp flame visuals appear to dance and soar between true-to-life log effects, dynamically lit from all angles for absolute immersion.

But the Avanti is far more than an electric fire. Layer upon layer of visual technology weaves a palette of captivating lighting effects, which can be adjusted to transform your interior. The result? An atmospheric experience tailored to every mood.

onyx





# choose your mood

What if you had the power to change almost every aspect of your fire's character? What if you could control every detail, every shade, every mood? Whether you need the aura of a captivating log fire, or something more, the Onyx Avanti's Chromalight® Plus technology combines a range of mesmerising effects to create the ambience you desire.



#### ENGINEERED FOR AMBIENCE

The Avanti's ChromaLight® Plus technology lets you adjust the colours of the primary flames, secondary flames, log lighting, ember bed lighting and down-lighting.

Each lighting system can be set to matching or contrasting shades to create a truly bespoke focal point. Lock any of the Avanti's visual effects to set colours or a gradually changing Spectrum mode. The main flames, down-lighting and ember bed up-lighting can all be synchronised using either the MyFlame app or remote control.





The Avanti's defined flames are projected to appear between the logs and their reflection, to create a three-dimensional display. Dual flame visuals can be independently controlled with adjustable brightness levels for a full or flickering flame picture.

Both primary flames and secondary flames offer various natural tones as well as an array of vibrant shades that can be blended and contrasted.



#### Flame Speed

We all have a different idea of the perfect flame. To help you find yours, the Avanti's flame speed can be sped up or slowed down to create the rhythm that works for you.





#### OPTIONAL MOOD LIGHTING

Powerful mood lighting systems allow the Avanti to create additional ambience in your home. Up to 6 metres of flexible LED strips can be installed around a TV or along shelves to enhance your fire's glow.

#### A CHOICE OF TRUE-TO-LIFE LOGS WITH GLOWING EMBERS

Every tiny detail and texture of the Avanti's choice of log effects has been meticulously replicated from oak and silver birch, gathered from nearby our Devon laboratories. Each log rests on a glowing ember bed, composed of ash-dusted blackened glass and lava rock chippings.

#### Oak or Silver Birch

The Avanti range features a Split Oak log effect set (shown left & above) that can be easily switched at any time for the optional Split Silver Birch log set (shown above), to give the fire your own bespoke character.

#### **Hidden Log Lighting System**

To capture the life and soul of a wood fire. specially designed Burnt Ember Logs house hidden lighting systems, casting a natural, ever-changing glow on the Avanti's larger split oak or silver birch logs to simulate real burning wood.



# tranquillity

Two complimentary control systems put the Avanti's range of visual and heating capabilities in the palm of your hand. Instantly select your favourite settings... and relax.

# MyFlame app for complete control



MyFlame

Designed from the ground up to be driven with the powerful MyFlame app, the Avanti's full potential can be unlocked with an iOS or Android smart device - giving you all the functionality of the remote control and more.

#### **Finer Tuning**

The MyFlame app displays all settings clearly on your smart phone or tablet screen, giving you precision control over the Avanti's Chromalight® Plus LED systems. Brightness and flame speed are easily adjustable thanks to the app's slider controls. See page 22 for more information.

#### Programmable thermostatic heating and flame visuals

Easily program your fire to provide different heating schedules using the MyFlame app. Create up to four daily heating schedules to suit your lifestyle with room to save up to three weekly programs. Flames and lighting visuals can also be scheduled if desired.







Download the app using the QR code or visit: onyxfires.com/avantiapp

Alternatively you can search for MUS flame in the App Store.



# onyx. experience the exceptional.

WINNER

\*\*\*\*

When you choose Onyx, you are choosing more than just a fire or stove. You are choosing the pinnacle of British innovation and quality. You are choosing prestige.

As part of the Stovax Heating Group, Onyx is the culmination of over 40 years of experience designing and crafting best-in-class flame effect fires. Every fire and stove is born in our stateof-the-art research and development laboratories, and incorporates industry leading technology and design.

Offering a renowned and varied product range, the Stovax Heating Group's portfolio includes everything from the traditional to the ultracontemporary in a wide array of styles and sizes. Full details of the Stovax Group's range of products can be found at: stovax.com.

The Stovax Heating Group is an ISO9001 and ISO14001 accredited company. Our rigorous quality control system ensures that all our appliances are safety checked and that they comply with the appropriate regulations, with all fires in this brochure bearing the CE and UKCA mark. Similarly, our environmental management systems ensure we work in a sustainable manner, whilst endeavouring to protect the environment by minimising any possible impact from our operations.

#### THE ONYX RETAILER NETWORK

We take great care to ensure that our fires are designed, tested and manufactured to the highest possible quality and safety standards. We are just as determined to make sure they are sold and installed correctly so that you will enjoy years of pleasure from your purchase.

Accordingly, you will find our Avanti range is exclusively available from our experienced, independent retailers' showrooms. They will be happy to show you a selection of models in your local showroom and answer any questions you might have. These independent retailers will discuss your individual requirements covering both technical issues and design, to ensure that you select the most appropriate product for your home. They will also be able to advise on, or assist with, the installation process as well as help provide any after-sales support and servicing your appliance may require in the future.

Whilst we encourage our retailers to promote fireplace products and their outlets via the internet, we do not believe suitable levels of customer care and satisfaction can be obtained from purchasing the product only online. We would strongly recommend that you consider this when undertaking your research and making a purchasing decision. Please be aware that we do not offer technical support (beyond our statutory responsibilities) to products bought via nationwide online sales, where this support would normally be offered by one of our qualified, independent retailers.

In addition, Onyx fires purchased from within our Expert Retailer Network will have the additional benefit of an extended warranty period, subject to terms and conditions. Full details can be found at: **onyxfires.com.** 

# the onyx promise

Your Onyx retailer will provide you with a Three Year Warranty for your new electric fire providing it is registered with Onyx. Please note this warranty excludes certain consumable parts. Fires purchased outside of Onyx's Expert Retailer Network will carry a standard One Year Non-Extendable Warranty. Full warranty terms and conditions are available at: onyxfires.com

FIND YOUR NEAREST ONYX SHOWROOM BY VISITING: onyxfires.com/retailers





## choose your inspiration

#### choose your size

The Onyx Avanti is designed to work with your style and interior décor. Available in three sizes, each fire can be installed in a variety of ways to create a statement focal point in your home.



**Avanti 110RW**W:1118 x H:443 x D:215mm\*



**Avanti 150RW** W:1518 x H:443 x D:215mm\*



**Avanti 190RW**W:1968 x H:443 x D:215mm\*

Single, left or right corner, and three-sided options - all from the same fire.



Single-sided





Two-sided corner







Three-sided





Avanti 110RW with Split Oak Log-effect, installed with Milazzo Suite floating shelf and four top sections in white.

#### Milazzo Suite

The elegant Millazzo suite offers an easy installation for the Avanti 110RW. See page 14 for more information.



<sup>\*</sup> Dimensions given are those overall visible upon installation. For detailed technical information, including overall fire dimensions, see page 20.





#### **Key Features**

- Can be installed as a one, two or three-sided fire
- Multiple flame options with adjustable flame speed
- Range of lighting systems and effects
- True-to-life Split Oak or optional Split Silver Birch glowing fuel-effects
- Flames can be enjoyed with or without the heat
- Remote control via app or handset
- Optional Mood Lighting System
- Compatible with our Milazzo Suite for a flat-wall-fix. See pages 14 to 15
- Visible dimensions upon installation: 1118 x 443 x 215mm (WxHxD)



Optional Split Silver Birch Log-effect



## AVANTI 110RW

## MILAZZO SUITE

Designed to complement the Avanti 110RW, the Milazzo Suite gives you a range of elegant options to easily create your dream fireplace.

Fixing flat against a wall for a quick an easy installation, the Milazzo's modular design can be tailored to create a floating focal point or floor-to-ceiling centrepiece.



Choose from either a wall-mounted floating shelf or a solid bench beneath the fire, in either neutral white or sophisticated grey. Each mounting option is crafted from high quality steel and features a stylish black top surface to lend further definition to the Avanti's glowing fuel bed.

Matching steel top sections in white or grey can be stacked above the fire to add vertical presence or even create a striking chimney breast aesthetic.

See page 10 & 21 for additional image and configuration options.

Avanti 110RW with Split Oak Log-effect, installed with Milazzo Suite base in grey, two top sections in white and grey, and plinth and infill options.



# View the Video Avanti 150RW with Split Oak Log-effect, installed as a three-sided fire

### AVANTI

# 150RW

#### **Key Features**

- Can be installed as a one, two or three-sided fire
- Multiple flame options with adjustable flame speed
- Range of lighting systems and effects
- True-to-life Split Oak or optional Split Silver Birch log fuel-effects
- Flames can be enjoyed with or without the heat
- Remote control via app or handset
- Optional Mood Lighting System
- Visible dimensions upon installation: 1518 x 443 x 215mm (WxHxD)



See pages 9, 23 & 25 for additional images





## AVANTI

# 190 RVV

#### **Key Features**

- Can be installed as a one, two or three-sided fire
- Multiple flame options with adjustable flame speed
- Range of lighting systems and effects
- True-to-life Split Oak or optional Split Silver Birch log fuel-effects
- Flames can be enjoyed with or without the heat
- Remote control via app or handset
- Optional Mood Lighting System
- Visible dimensions upon installation: 1968 x 443 x 215mm (WxHxD)



See pages 3, 7, 11 & back cover for additional images



## technical information Milazzo Suite

#### Avanti electric fires

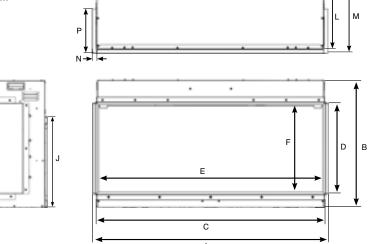
Product Code	Description	Dimensions visible upon installation (mm) w x h	Heat Output
228-025	Avanti Electric Fire 110RW	1118 x 443	Up to 2.00kW
228-031	Avanti Electric Fire 150RW	1518 x 443	Up to 2.00kW
228-044	Avanti Electric Fire 190RW	1968 x 443	Up to 2.00kW

#### Optional Split Silver Birch Log Set Optional Mood Lighting

Product Code	Description
928-815	Avanti 110RW Silver Birch Log Set
928-822	Avanti 150RW Silver Birch Log Set
928-831	Avanti 190RW Silver Birch Log Set

Product Code	Description
928-835	Optional Mood Lighting

#### Dimensions All dimensions in mm

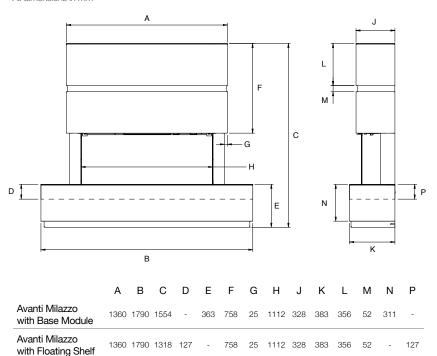


	Α	В	С	D	Е	F	G	Н	I	J	K	L	M	Ν	0	Р
Avanti 110RW	1154	628	1118	443	1100	425	111	442	66.5	445	862	300	336	22	12	215
Avanti 150RW	1554	628	1518	443	1500	425	111	442	66.5	445	1284	300	336	22	12	215
Avanti 190RW	2004	628	1968	443	1950	425	111	442	66.5	445	1764	300	336	22	12	215

Product Code	Description
928-536	Milazzo 110 Decorative Columns - Black (required)
928-548	Milazzo 110 Top Module - White
928-590	Milazzo 110 Top Module - Grey
928-602	Milazzo 110 Floating Shelf Module - White
928-616	Milazzo 110 Floating Shelf Module - Grey
928-639	Milazzo 110 Base Module - White
928-655	Milazzo 110 Base Module - Grey
928-668	Milazzo 110 Top Module Optional Infill - Black (to provide a different aesthetic to the top modules being stacked alone)
928-675	Milazzo 110 Top Finishing Plate - Black (required unless stacking additional Top Modules to ceiling)
928-689	Milazzo 110 Base and Shelf Finishing Plate - Black (required)
928-694	Milazzo 110 Base Infill Plinth - Black

#### Milazzo Suite Dimensions

All dimensions in mm



## Milazzo Suite options

Optional Infill
Black: 928-668

Base & Shelf

Base Infill Plinth

Black: 928-694

CHANEL

Finishing Plate
Black: 928-689

Top Finishing Plate

Black: 928-675

Floating Shelf Module

Grev: 928-61

White: 928-602

Avanti 110RW with Split Oak Log-effect, installed with Milazzo Suite floating shelf and one top section in white.

Top Module

Grey: 928-590 White: 928-548

Decorative columns

Black: 928-536

Base Module

Grey: 928-655

White: 928-639

Avanti 110RW with optional Split Silver Birch Log-effect, installed with Milazzo Suite base, three top sections in grey, and various plinth and infill options.

## convenient control

Both the MyFlame App and Eco Remote Control allow you to adjust the Avanti's array of Chromalight® Plus visuals and convenient heating settings.

#### **Main Flame and Flame Palette**

The Avanti's primary and secondary flames can be independently set to eight different colours or the Spectrum Mode, a rolling cycle that gradually transitions through all colours. Speed and brightness can be tailored to create a bespoke visual.

#### **Glowing Embers**

Beneath the logs and ember effects, the Avanti's up-lighting LEDs can be set to eight colours to either match or contrast with the flames. Like the flames, there is also a Spectrum Mode to cycle through each colour as well as adjustable brightness for all settings.

#### **Natural Log Lighting**

Burnt Ember Logs illuminate the Avanti's Oak or Silver Birch log effects, and feature 12 colours and a Spectrum Mode setting with adjustable brightness.

#### **Down-lighting**

Hidden in the top of the Avanti's firebox are discreet down lighting LEDs which bathe the fuel effects in eight different hues to either match or contrast with the Avanti's other settings, adding to the immersion.

#### **Synchronise Visuals**

The Avanti's Sync feature lets you synchronise the Ember bed up-lighting and down-lighting with the Main Flame colour, to easily create a corresponding display.

#### **Quick Start Pre-sets:**

Need instant ambience? Select from any of the Avanti's six stunning pre-sets (shown below) ranging from natural to contemporary. You can also save up to three custom combinations with your preferred settings for easy access.

#### **Optional Mood Lighting**

Effortlessly control the Avanti's optional Mood Lighting system using either the remote control or MyFlame app. Choose from 13 different colours or the gradually changing Spectrum mode to transition through each colour.

#### **Thermostatic Heating**

Choose your preferred room temperature and the Avanti does the rest for you. Select between 15°C and 25°C and the fire's 2kW heater will adjust its power to reach the desired level as efficiently as possible. Turn off the heat entirely to enjoy the Avanti's visuals during the warmer months.

#### **Adaptive Start Control**

Adaptive Start allows the Avanti to automatically turn on up to 45 minutes in advance of a pre-set time to reach the desired room temperature, ready for when you sit down and relax.

#### **Open Window Detection**

Should ambient room temperatures drop by 4°C within a space of five minutes, like when a window is opened, the Avanti's heater will automatically turn off to save energy. Heating can be easily resumed with the remote control or app.

#### **Heating Advance Mode**

Skip forward to any pre-set heating cycle to either turn on or off before the programmed time, without disrupting daily or weekly scheduling.

#### **Ecodesign Compliant**

The Avanti's innovative energy saving features make it compliant with stringent Ecodesign energy product standards.







Plus 3 slots to make your own bespoke presets

+3



#### MyFlame

The Avanti's MyFlame app lets you do everything the remote control can do and more! See page 6 for more information.







Download the app using the QR code or visit: onyxfires.com/avantiapp





# avanti fire & tv size guide

#### Sizing your Avanti and your TV

Choosing the size of your Avanti electric fire and your TV will come down to both the space you have available and your personal preference. Actual TV sizes vary across manufacturers, and the way your TV is fitted (for example into a cavity recess) will also impact the way it looks in relation to your Avanti fire. Your retailer will often be able to help you size up your Avanti and TV to achieve the perfect look.

#### **Suggested Avanti and TV size combinations**

Product	TV size*
Avanti 110RW	43" - 55"
Avanti 150RW	50" - 65"
Avanti 190RW	65" - 75"

\*TV sizes refer to the standard diagonal screen dimension that TV manufacturers state when describing the size of their products. If sizing your existing flat screen TV, measure diagonally from the top left of the screen to the bottom

right to find the TV's advertised size. We also recommend measuring the width and height of your TV if lining it up with the Avanti below.



# WIN the cost of your fire back!\*

For further home inspiration you can **view real life installations** at our Onyx Owner Expo showcase page. Share your thoughts and photos of your new fire installation to enter our draw!


- We will publish your entry on our Onyx Owner Expo page
- You will be entered into a draw for the chance to win the cost of your product back
- Gain a second entry by registering your product online for your free extended warranty here: onyxfires.com/registration



View real life installations and submit your review at : onyxfires.com/ownerexpo

\* Terms and conditions apply. See online for details

## other electric fires



eReflex and eStudio ranges.

Offering captivating flame and ember effects in a choice of colours, both the eReflex and eStudio feature versions of the immersive Chromalight® LED flame and lighting technology. Combined with the various highly realistic fuel effect choices, each fire brings atmospheric visuals to your living area.

Together, these designer electric fire ranges present an array of sizes and

suit your home.

For more information on the Gazco eReflex and eStudio electric fires please contact your local retailer or visit: gazco.com, where you can download the dedicated brochures.







**Stovax Heating Group Ltd** Falcon Road, Sowton Industrial Estate, Exeter, Devon, England EX2 7LF

Trade sales:

Tel: 01392 261999 / NI: 01392 261990 Email: info@onyxfires.com / NI: northernireland@onyxfires.com

Export sales:

Tel: +44 1392 261990

Email: exportsales@onyxfires.com
Onyxfires.com









#### Onyx gratefully acknowledges the assistance of the following companies with photographic settings:

www.furniturevillage.co.uk; www.dfs.co.uk; www.theorangetree.co.uk; www.johnlewis.com; www.next.co.uk; www.amoslighting.co.uk; www.originalstyle.com; www.amtico.com; www.sofarooms.co.uk; www.chunkymonkeyfurniture.co.uk; www.wallsandfloors.co.uk; www.librainteriors.com; www.loaf.com; www.birlea.com; www.ikea.com.

**Product Improvement & Photography.** Onyx pursue a policy of continuous product improvement, therefore, whilst our products are correct at the time of the photography, we reserve the right to make alterations and amendments. Exact product details should be discussed with your retailer at the time of purchase. Owing to variations in studio lighting and printing inks, the colours of fires illustrated in this brochure may differ slightly from actual models



